



This is how you dare.


Dare to challenge the status quo and find greater courage without fear of failure,
Challenge tradition and prejudice to find opportunities for innovation.
Be in charge of today through passion and effort,
Open up the world of tomorrow using your own standards, not the world's.
Do not hesitate, but stay bold and go for those big dreams.
Dare to be you.



The answer is you.

Stand strong. Have faith in yourself, then see your true strengths unleashed.







Question the old rules.

The 'Parametric Dynamics' design accentuates geometric aesthetics of the elongated hood and sleek roof lines, completing the visionary and innovative style.

arametric Jewel Surface

Three sections emerge out of three bold-edged lines intersecting at a single point, creating three different colors of light.





Parametric Jewel Pattern Grille

The stereoscopic Parametric Jewel-pattern design highlights the depth of the front grille, making it resemble diamond-cut gemstones, and the bold and elongated front headlights come together to give Elantra its front sporty look.

The edgy spoiler on the trunk and the integrated all-in-one taillight - representing Hyundai with its distinct H-shape design - help to create a high-tech, futuristic rear look.










H-Tail Lamp

Bring the limelight to you.

Bigger, longer, and lower than ever.

Elantra's sporty look and elaborate lines highlight its bold presence.





Most sensuous.

The Immersive Interface cocoons the driver like a cockpit that surrounds the pilot, offering easier control and an enveloping, advanced driving experience.

Immersive Interface

A full color cluster display and navigation screen (both 10.25") deliver a fully immersive space and a seamless, integrated panoramic view, tilted 10 degrees toward the driver for easier control and a high-tech feel.



64 Color Mood Lamp

Elantra's 64 color ambient mood lamp makes driving at night even more exceptional.

BOSE Premium Sound System

Elantra's 8 high-performance speakers deliver precise, powerful sound, ranging from low- to high-pitched tones at volumes that adjust according to the speed of your vehicle.











Stay connected.

Elantra's highly advanced connectivity features are extremely intuitive and easy to use, keeping you connected with the car and bringing greater innovation to your driving experience.

Personalized Profile

Select your own personalized profile and have everything at your fingertips - from seat positioning to navigation, from radio stations to sound settings.



Bluetooth Multi-pairing

While driving, switch music between 2 smartphones wirelessly connected at one time.

Wireless Smartphone Charging

Wireless charging that is as simple as placing your phone on the charging pad.





Make your move.

Elantra's newly developed 3rd generation platform delivers agile handling and stability powered by a fuel-efficient engine, giving you optimal driving performance wherever you go.

Smartstream G1.6 Gasoline Engine

123 Max. Power (ps/6,300rpm) 15.7 Max. Torque (kg·m/4,500rpm)

Smartstream G2.0 Gasoline Engine

159 Max. Power (ps/6,200rpm) 19.5 Max. Torque (kg·m/4,500rpm)

Gamma 1.6 MPi Gasoline Engine

127.5 Max. Power (kg·m/4,850rpm) (kg·m/4,850rpm)



Hyundai SmartSense



Forward Collision-Avoidance Assist

If the preceding vehicle suddenly slows down, or if a forward collision risk is detected, such as a stopped vehicle or a pedestrian in front, it provides a warning. After the warning, if the risk of collision increases, it automatically assists with emergency braking. While driving, if there is a risk of collision with a cyclist, it automatically assists with emergency braking. If there is a risk of collision with an oncoming vehicle while turning left at an intersection, it automatically assists with emergency braking.





Blind-Spot Collision-Avoidance Assist

When operating the turn signal switch to change lanes, if there is a risk of collision with a rear side vehicle, it provides a warning. After the warning, if the risk of collision increases, it automatically controls the vehicle to help avoid a collision.

Driver Attention Warning

Displays the driver's attention level while driving. Provides a warning when signs of driver inattentiveness are detected, and recommends a rest if needed. The driver should stop and park in a safe place and get plenty of rest before driving. During a stop, the driver is alerted if the leading vehicle departs.



Smart Cruise Control

Smart Cruise Control helps maintain distance from the vehicle ahead and drive at a speed, set by the driver. The vehicle stops automatically and starts automatically if the vehicle in front starts in a short time. If a period of time has elapsed, start again by pressing the accelerator pedal or operating the switch.





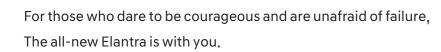
Lane Following Assist

Detects lane and vehicle ahead on the road with a front view camera on the front windshield, and assists the driver's steering to help keep the vehicle centered between the lanes.

Rear Cross-Traffic Collision-Avoidance Assist

If there is a risk of collision with an oncoming vehicle on the left or right side while reversing, it provides a warning. After the warning, if the risk of collision increases, it automatically assists with emergency braking.

You lead. We're right beside you.





Features









15" Steel Wheel & Wheel Cover

15" Alloy Wheel

16" Alloy Wheel

17" Alloy Whee



Projector Headlights



LED Headlights



Black Radiator Grille



Exterior Sideview Mirrors (heated, power folding, LED turn signal indicators)



Basic Audio System



8" Display Audio System



10.25" Navigation Display



10.25" Full Color Cluster Display



Bulb Rear Combination Lamp



LED + Bulb Rear Combination Lamp



LED Rear Combination Lamp



Electronic Parking Brake



Manual Air Conditioner



Dual Full Auto Air Conditioner



Ventilated Front Seats



Memory System For Driver's Seat

Colors

Interior colors









Exterior colors



Specifications

Туре	Smartstream G1.6	Smartstream G2.0	Gamma 1.6 MPi
Engine type	DOHC	DOHC	DOHC
Displacement (cc)	1,598	1,999	1,591
Max. Power (ps / rpm)	123/6,300	159/6,200	127.5/6,300
Max. Torque (kg·m / rpm)	15.7/4,500	19.5/4,500	15.77/4,850
Brakes			
Front		Ventilated Disc Type	
Rear		Drum Type, Solid Disc Type	
Suspension			
Front		MacPherson strut type	
Rear		Coupled torsion beam axle	
Tire			
		17"(225/45R17), 16"(205/55R16), 15"(195/65R15)	

Dimensions		
Head room (mm)	Front/Rear	989(1,030) / 947
Leg room (mm)	Front/Rear	1,074 / 964
Shoulder room (mm)	Front/Rear	1,434 / 1,412

- Above values are based on internal testing results and are subject to change after final validation.
- Model specification may vary depending on sales region and country.
- Some of the equipment illustrated or described in this catalog may not be supplied as standard equipment and may be available at extra cost.
- Hyundai Motor Company reserves the right to change specifications and equipment without prior notice.
- The color plates shown may vary slightly from the actual colors due to the limitations of the printing process.
- \bullet Please consult your dealer for full information and availability on colors and trims.

Unit: mm, Wheel tread is based on 15" tires, and the number in parenthesis is based on 17" tires.







Wheelbase 2,720 Overall Length 4,675 Overall Height

HCN 0320
Wheel Tread 1,604(1,590)

Overall Width